CoRoT measures solar-like oscillations and granulation in stars

Eric Michel^{1*}, Annie Baglin¹, Michel Auvergne¹, Claude Catala¹, Reza Samadi¹, Frédéric Baudin², Thierry Appourchaux², Caroline Barban¹, Werner W. Weiss³, Gabrielle Berthomieu⁴, Patrick Boumier², Marc-Antoine Dupret¹, Rafael A. Garcia⁵, Malcolm Fridlund⁶, Rafael Garrido⁷, Marie-Jo Goupil¹, Hans Kjeldsen⁸, Yveline Lebreton⁹, Benoît Mosser¹, Arlette Grotsch-Noels¹⁰, Eduardo Janot-Pacheco¹¹, Janine Provost⁴, Ian W Roxburgh^{12,1}, Anne Thoul¹⁰, Thierry Toutain¹³, Didier Tiphène¹, Sylvaine Turck-Chieze⁵, Sylvie D. Vauclair¹⁴, Gérard P. Vauclair¹⁴, Conny Aerts¹⁵, Georges Alecian¹⁶, Jérôme Ballot¹⁷, Stéphane Charpinet¹⁴, Anne-Marie Hubert⁹, François Lignières¹⁴, Philippe Mathias¹⁸, Mario JPFG Monteiro¹⁹, Coralie Neiner⁹, Ennio Poretti²⁰, José Renan de Medeiros²¹, Ignasi Ribas²², Michel L. Rieutord¹⁴, Teodoro Roca Cortés²³ & Konstanze Zwintz³

¹Laboratoire d'Etudes Spatiales et d'Instrumentation Astrophysique (LESIA), Observatoire de Paris -CNRS (UMR 8109)-Université Paris 6 Pierre et Marie Curie-Université Paris 7 Denis Diderot , pl. J. Janssen,F- 92195 Meudon, France

²Institute for Astronomy, University of Vienna, Tuerkenschanzstrasse 17, A-1180 Vienna, Austria

³Institut d'Astrophysique Spatiale (IAS), Université Paris-Sud 11- CNRS (UMR 8617), Bâtiment 121, F-91405 Orsay, France

⁴Laboratoire Cassiopée, Observatoire de la Côte d'Azur-CNRS (UMR 6202), BP 4229, F-06304 Nice Cedex 04, France ⁵LaboratoireAIM, CEA/DSM-CNRS-Université Paris 7 Denis Diderot, CEA, IRFU, SAp, F-91191 Gif-sur-Yvette Cedex, France

⁶Astrophysics Mission Division, Research and Scientific Support Department ESA, ESTEC, SCI-SA P.O. Box 299, Keplerlaan 1 NL-2200AG, Noordwijk, The Netherlands

⁷Instituto de Astrofísica de Andalucía (CSIC) C/ Camino Bajo de Huétor, 50 18008 Granada, spain

⁸Danish AstroSeismology Centre (DASC) Institut for Fysik og Astronomi Aarhus Universitet Bygn. 1520, Ny Munkegade DK-8000 Aarhus C, Denmark

⁹Laboratoire Galaxies, Etoiles, Physique et Instrumentation (GEPI), Observatoire de Paris-CNRS (UMR 8111), Place J. Janssen, F-92195 Meudon, France

¹⁰Institut d'Astrophysique et de Géophysique Université de Liège Allée du 6 Août 17 – B4000 Liège, Belgique

¹¹Instituto de Astronomia, Geofisica e Ciencias Atmosfericas/ R. do Matao, 1226/05508-090 Sao Paulo, Brazil

¹²Queen Mary University of London, Mile End Road, London E1 4NS, UK

¹³School of Physics and Astronomy, University of Birmingham, Edgbaston B15 2TT, UK

¹⁴Laboratoire d'Astrophysique de Toulouse-Tarbes, Université de Toulouse, CNRS (UMR 5572), 14 av. E. Belin, F-31400 Toulouse, France

¹⁵Instituut voor Sterrenkunde, Departement Natuurkunde en Sterrenkunde, Katholieke Universiteit Leuven, Celestijnenlaan 200 D, Office 03.3, B -3001 Leuven, Belgium ¹⁶Laboratoire Univers et Théories (LUTH), Observatoire de Paris- CNRS (UMR 8102)-Université Paris 7 Denis Diderot, 5 Place Jules Janssen, F-92190 Meudon, France

¹⁷ Max Planck Institut für Astrophysik, Karl-Schwarzschild-Str. 1, Postfach 1317, D-85741 Garching, Germany

¹⁸Laboratoire H. Fizeau, Observatoire de la Côte d'Azur – CNRS (UMR 6525) – Université Nice Sophia-Antipolis, Campus Valrose – F-06108 Nice Cedex 2, France

¹⁹Centro de Astrofisica da Universidade do Porto Rua das Estrelas 4150-762 Porto, Portugal

²⁰INAF-Osservatorio Astronomico di Brera Via E. Bianchi 46, 23807 Merate (LC) Italy

²¹Departamento de Física, Universidade Federal do Rio Grande do Norte, 59072-970, Natal RN, Brasil

²²Institut de Ciencies de l'Espai (CSIC-IEEC) Campus UAB Facultat de Ciències, Torre C5-parell, 2a pl 08193 Bellaterra, Spain

²³Instituto de Astrofísica de Canarias, 38205 La Laguna, Tenerife, Spain Departamento de Astrofísica, Universidad de La Laguna, 38207 La Laguna, Tenerife, Spain

*To whom correspondence should be addressed, E-mail: <u>Eric.Michel@obspm.fr</u>

The discovery of global oscillations in the Sun (1, 2) opened the way to solar seismology i.e. to sounding the Sun's interior, measuring for instance the depth of its convection zone and its rotation at different depths and latitudes (3). High precision photometry from space has long been considered the best way to extend these techniques to other stars of moderate mass where such oscillations are expected. However, the first attempts were ambiguous (4, 5), casting some doubt on the theoretical estimates of intrinsic amplitudes, and questioning to what extent the oscillations might be hidden by stellar granulation. We present here the detection of solar-like oscillations in three stars observed by the CoRoT (6) space mission and we characterize their amplitudes and the granulation signature.

Detecting and measuring solar-like oscillations in main-sequence stars other than the Sun is challenging. Tracking the variations in the light from a star to one part per million (ppm) requires high accuracy on individual measurements. It also requires long uninterrupted sequences of observations to enhance the statistics of the measurements without being polluted by the spurious frequency components induced by data gaps. Solarlike oscillations have been detected from the ground in radial velocity in several stars (Fig. 1). However, ground-based observations are hampered by diurnal interruptions, weather instabilities and the annual motion of the Earth. As a result, all existing data sets suffer more or less severely from a limited time base and large gaps in the data, which hamper the measurement of mode characteristics. In addition, radial velocity observations are strongly biased towards low effective temperature stars (and slow rotators), for they require many narrow spectral lines, and towards subgiant and giant stars, which show oscillations of the same nature as the Sun and other main sequence stars, but with larger intrinsic amplitudes. On the other hand, photometric detection of solar-like oscillations has not been possible from the ground because of the higher sensitivity to atmospheric scintillation, and the previous space projects detected only power excess so far [for Procyon and beta Hydri with WIRE (7, 8) and eta Boo with MOST (9)]. For alpha Cen A, WIRE (10) detected the characteristic comb-like pattern of the oscillations, which could be analysed with the help of complementary velocity data (11). However, alpha Cen A is very close to the Sun in terms of its global characteristics. The results here are based on light-curves obtained with

CoRoT over 60 days for HD49933 and 156 days for HD181420 and HD181906, three main sequence F stars significantly hotter than the Sun (see Fig. 1 and Table S1).

The CoRoT satellite was launched on December 2006 in an inertial polar orbit at an altitude of 897 km. The instrument is fed by a 27-cm diameter telescope. During each run, it simultaneously provides light curves (variations in stellar flux with time) from 10 bright stars ($5.5 < m_V < 9.5$) dedicated to seismic studies, while 12,000 fainter stars ($11.5 < m_V < 15.5$) are monitored to search for transits due to planets (*6*). The sampling rate is 1 second for an integration time of 0.794 second. Pointing stability reaches a precision of 0.15" RMS. The duty cycle was higher than 93%; the missing data correspond essentially to the time spent in the South Atlantic magnetic anomaly where the perturbations due to energetic particles have not, as yet, been effectively corrected. These gaps, about 8 per day, from 5 to 15 minutes each, have been linearly interpolated (with a 2000-s boxcar on each side of the gap to prevent the introduction of any spurious high frequencies) before we computed the Fourier power spectra, to minimize the aliases of the low-frequency components due the window. We used synthetic spectra to check that this procedure has no significant influence on the measured mean values.

For each of the three stars, the Fourier power density spectra (Fig. 2) show three components that can be understood as: (i) a flat white-noise component essentially due to photon counting noise, (ii) a stellar background component (essentially granulation in this frequency domain) following a Lorentzian profile B/(1+(Cv)²) as suggested in (*12*), and (iii) the stellar oscillation spectrum with its comb-like pattern characterized by the large spacing Δ (*13*).

While dedicated analyses are under way to extract individual mode frequencies and profiles, we measure here the contributions of these three components. We follow the method proposed in (14) and illustrated in Fig. 2 and we convert these instrumental values into intrinsic bolometric maximum amplitude per radial mode $[A_{bol}(l=0)]$ and bolometric maximum power spectral density B_{bol} (see 15). We apply the same analysis to the solar SOHO/VIRGO/PMO6 data (16). The amplitudes of the three stars are larger than in the Sun by a factor of approximately 1.5 (Fig. 3).

Theoretical predictions suggest velocity amplitudes to follow a scaling law in $(L/M)^{\alpha}$ with $\alpha \sim 0.7$ (L and M standing for luminosity and mass), in broad agreement with the existing velocity measurements (17). In the adiabatic approximation (18) this would give photometric amplitudes scaling as $(L/M)^{\alpha} (T_{eff})^{1/2}$. As shown in Fig. 3 (see also Table 1), the measured values for the three stars are of the same order but significantly lower (by 24±8% globally) than the theoretical values. The measurement of this systematic departure from the adiabatic case, which is not observed in velocity, tells us about the exchange of energy between convection and oscillations in the outer part of the convection zone. This process is responsible for the existence, and the specific amplitudes and lifetimes of the oscillations. Both radial velocity and photometry measurements are sensitive to the oscillation momentum induced by this energy exchange; the photometric amplitudes are in addition more sensitive to the details of this process, via radiation-matter interaction. These measurements offer the possibility of testing theoretical models of the nonadiabatic effects of the processes governing the oscillations and illustrate the complementary interest of photometry and radial velocity measurements (when they are possible) which probe differently the oscillations.

The spectral signature of granulation is expected to reveal time scales and distance scales characteristic of the convection process in different stars (*12*, *19*). Our data show (Fig. S1 and Table 1) that: (i) the maximum bolometric power density (B_{bol}), associated with the number of eddies seen at the stellar surface and the border/centre contrast of the granules, is higher for the three stars than for the Sun by a factor up to 3; (ii) the characteristic time scale for granulation (C) associated with the eddy turnover time increases slightly with T_{eff} (up to 30% higher than the Sun here).

References and Notes

1. A. Claverie, G. R. Isaak, C. P. McLeod, H. B. van der Raay, T. Roca Cortes, Solar structure from global studies of the 5-minute oscillation. *Nature* **282**, 591-594 (1979).

2. G. Grec, E. Fossat, M. Pomerantz, Solar oscillations - Full disk observations from the geographic South Pole. *Nature* **288**, 541-544 (1980).

3. D. Gough, J. W. Leibacher, P. Scherrer, J. Toomre, Perspectives in Helioseismology. *Science* **272**, 1281-1284 (1996).

4. J. M. Matthews *et al.* No stellar p-mode oscillations in space-based photometry of Procyon. *Nature* **430**, 51-53 (2004).

5. D. G. Guenther *et al.* MOST Detects g-Modes in the Be Star HD 163868. *Astrophys. J.* **635**, 547-559 (2005).

6. A. Baglin *et al.* Scientitic objectives for a minisat : CoRoT. in *The CoRoT Mission, Pre-Launch Status, Stellar Seismology and Planet Finding* (eds Fridlund, M., Baglin, A., Lochard, J. & Conroy, L.) 33-37 (ESA SP-1306, ESA Publications Division, Noordwijk, 2006).

7. H. Bruntt *et al.* Evidence for Granulation and Oscillations in Procyon from Photometry with the WIRE Satellite. *Astrophys. J.* **633**, 440-446 (2005).

8. C. Karoff, H. Bruntt, H. Kjeldsen, T. Bedding, D. L. Buzasi, Detection of p-mode oscillations in β Hydri from photometric observations with WIRE. *CoAst* **150**, 147-148 (2007).

9. D. B. Guenther *et al.* Searching for p-modes in η Boötis & Procyon using MOST satellite data. *CoAst* **151**, 5-25 (2007).

10. J. Schou, D. L. Buzasi, Observations of p-modes in α Cen. ESA SP-464, in *Proc. SOHO 10/GONG 2000 Workshop: Helio- and asteroseismology at the dawn of the millennium* (eds Pallé, P. L. & Wilson, A.) 391 – 394 (ESA SP-464, ESA Publications Division, Noordwijk, 2001).

11. S. T. Fletcher, W. J. Chaplin, Y. Elsworth, J. Schou, D. Buzasi, Frequency, splitting, linewidth and amplitude estimates of low-1 p modes of alpha Cen A: analysis of WIRE photometry. in *Proc. SOHO 18/GONG 2006/HELAS I, Beyond the spherical Sun* (eds Fletcher, K. & Thompson, M.) Published on CDROM, p.27.1 (ESA SP-624, ESA Publications Division, Noordwijk, 2006).

12. J. W. Harvey, High-Resolution Helioseismology. Proceedings Future Missions in Solar,
Heliospheric & Space Plasma Physics.Editors, Erica Rolfe, Bruce Battrick 199- (ESA-SP
235, ESA Publications Division, Noordwijk, 1985).

13. The large spacing (Δ) reefers to the first order regular spacing in frequency between consecutive overtone eigenfrequencies, responsible for the characteristic comb-like pattern of the oscillation spectrum.

14. H. Kjeldsen *et al.* Solar-like Oscillations in α Centauri B. *Astrophys. J.* 635, 1281-1290 (2005).

15. Supporting Online Material

16. C. Frohlich, *et al.* First Results from VIRGO, the Experiment for Helioseismology and Solar Irradiance Monitoring on SOHO. *Solar Phys.* **170**,1-25 (1997).

17. R. Samadi *et al.* Excitation of solar-like oscillations across the HR diagram. *Astron. Astrophys.* **463**, 297-308 (2007).

18. H. Kjeldsen, T. R. Bedding, Amplitudes of stellar oscillations: the implications for asteroseismology. *Astron. Astrophys.* **293**, 87-106 (1995).

19. F. Baudin, R. Samadi, T. Appourchaux, E. Michel, Simu-LC : a Light-Curve simulator for CoRoT. in *The CoRoT Mission, Pre-Launch Status, Stellar Seismology and Planet Finding* (eds Fridlund, M., Baglin, A., Lochard, J. & Conroy, L.) 403-407 (ESA SP-1306, ESA Publications Division, Noordwijk, 2006).

20. Y. Lebreton, E. Michel, Reference grids of stellar models and oscillation frequencies. Ap&SS, CoRoT/ESTA special volume, in press (2008).

21. The CoRoT (Convection Rotation and planetary Transits) space mission, launched on December 2006, was developed and is operated by CNES, with participation of the Science Program of ESA, ESA's RSSD, Austria, Belgium, Brazil, Germany and Spain. We acknowledge the access to data from the Virgo instrument aboard SOHO, the mission of international collaboration between ESA and NASA.

Table 1. Parameters obtained in the present analysis, with standard deviation	
estimates.	

Star	A _{bol.} (I=0) (ppm)	B _{bol} (ppm²/μHz)	C (s)	<u></u> Δ(μHz)
HD 49933	4.02±0.57	1.97±0.53	1967±431	86±2
HD 181420	3.82±0.40	2.41±0.31	1936±206	77±2
HD 181906	3.26±0.42	1.12±0.20	1650±0276	88±2
Sun PMO6	2.39±0.17	0.85±0.06	1440±86	135±2

Fig. 1. HR diagram featuring stars for which mode structure has been observed in photometry (red squares), a power excess has been detected in photometry (green circles), a detection has been performed in radial velocity (blue stars). Stellar evolutionary tracks are taken from (*20*), for Solar chemical composition. Red giant pulsators (~6 objects) are out of the upper right corner of the figure.

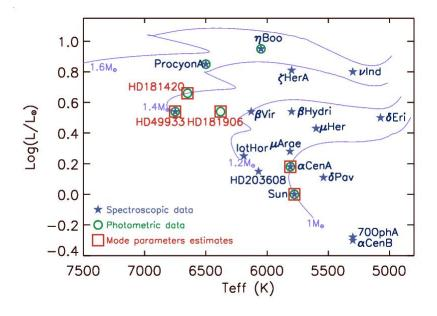


Fig. 2. Instrumental power spectral density: (A) for HD49933; a moving mean is applied with a 4 μ Hz boxcar (black); yellow curve: same spectrum highly smoothed (4 times Δ boxcar); green curve: mean level of the granulation + white noise components; red curve: mean white noise component level alone; blue curve: oscillation mean power density contribution alone; (B) same for HD181420; (C) same for HD181906.

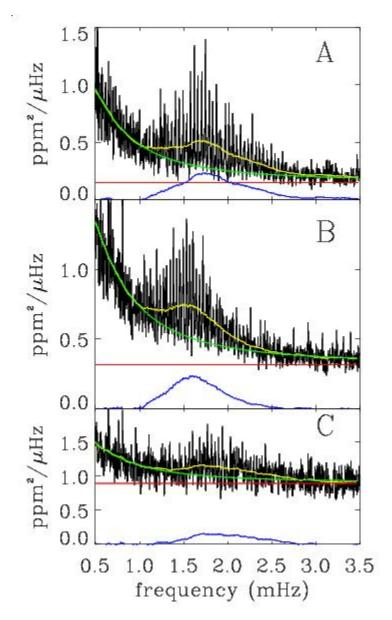
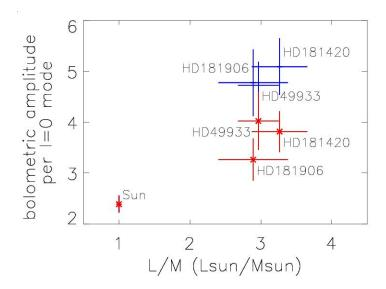


Fig. 3. Maximum bolometric amplitudes per radial mode measured (red) for HD49933, HD181420, HD181906, and for the Sun. Theoretical values are also given (blue). Error bars on amplitudes are standard deviation estimates associated with the accuracy of the measurements (red), and with the error estimate on T_{eff} (blue).



Supporting Online Material:

CoRoT measurements of solar-like oscillations and granulation in stars

Eric Michel^{1*}, Annie Baglin¹, Michel Auvergne¹, Claude Catala¹, Reza Samadi¹, Frédéric Baudin², Thierry Appourchaux², Caroline Barban¹, Werner W. Weiss³, Gabrielle Berthomieu⁴, Patrick Boumier², Marc-Antoine Dupret¹, Rafael A. Garcia⁵, Malcolm Fridlund⁶, Rafael Garrido⁷, Marie-Jo Goupil¹, Hans Kjeldsen⁸, Yveline Lebreton⁹, Benoît Mosser¹, Arlette Grotsch-Noels¹⁰, Eduardo Janot-Pacheco¹¹, Janine Provost⁴, Ian W Roxburgh^{12,1}, Anne Thoul¹⁰, Thierry Toutain¹³, Didier Tiphène¹, Sylvaine Turck-Chieze⁵, Sylvie D. Vauclair¹⁴, Gérard P. Vauclair¹⁴, Conny Aerts¹⁵, Georges Alecian¹⁶, Jérôme Ballot¹⁷, Stéphane Charpinet¹⁴, Anne-Marie Hubert⁹, François Lignières¹⁴, Philippe Mathias¹⁸, Mario JPFG Monteiro¹⁹, Coralie Neiner⁹, Ennio Poretti²⁰, José Renan de Medeiros²¹, Ignasi Ribas²², Michel L. Rieutord¹⁴, Teodoro Roca Cortés²³ & Konstanze Zwintz³

In our analysis, as suggested in (*S1*), the power spectra are smoothed with a boxcar, taken here to be four times the large spacing Δ (*S2*) estimated from the autocorrelation of each oscillation spectrum. Then, an estimate of the first two components (white noise and stellar background) is obtained by a least squares fit of the spectrum outside the domain where the oscillation signal is seen. After subtraction of these two components, we isolate that due to stellar oscillations (P_o). Instrumental noise is neglected here, since the same analysis applied to bright hot stars showing smaller or no significant granulation signature allows to set a higher limit for instrumental noise, at least 10 times below the values measured for the three solar-like pulsators.

In order to compare with theoretical estimates and with measurements on the Sun, it is convenient, following (*S1*) [see also (*S3*)] to convert these instrumental power spectral densities into intrinsic bolometric amplitudes per radial mode: $A_{bol}(l=0)=4(2P_o)^{1/2}\Delta/R_o$, and bolometric power spectral density of the granulation $B_{bol}/(1+(Cv)^2)$ (see Fig. S1), where $B_{bol}=B/R_g$, and R_o and R_g are the instrumental response functions for CoRoT (*S3*).

Fig. S1. Bolometric power spectral density of granulation measured for HD49933 (red), HD181420 (green), HD181906 (blue) and for reference for the Sun (black). Error bars are standard deviation estimates resulting from a least square fit.

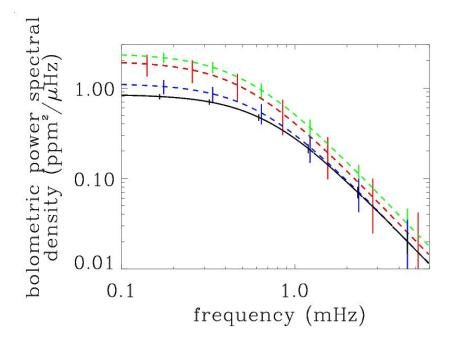


Table S1. Fundamental parameters of the stars considered here, with standard deviation estimates. Effective Temperatures and chemical contents have been derived via spectroscopic detailed analysis as described in (*S4*). Luminosities are computed using Hipparcos parallaxes (*S5*) and bolometric corrections from (*S6*). Masses are obtained by comparison with an extensive grid of stellar models described in (*S7*).

Star	T _{eff} (K)	[Fe/H]	Log(L/Lsun)	M/Msun
HD 49933	6750±60	-0.4±0.1	0.54±0.02	1.17±0.1
HD 181420	6650±60	-0.04±0.1	0.66±0.04	1.4±0.1
HD 181906	6380±60	-0.14±0.1	0.54±0.06	1.2±0.1

references and notes

S1. H. Kjeldsen *et al.* Solar-like Oscillations in α Centauri B. *Astrophys. J.* 635, 1281-1290 (2005).

S2. The large spacing (Δ) reefers to the first order regular spacing in frequency between consecutive overtone eigenfrequencies, responsible for the characteristic comb-like pattern of the oscillation spectrum.

S3. E. Michel *et al.* Intrinsic stellar oscillation amplitude and granulation power density leasured in photometry. *submitted to Astron, Astrophys.*(2008)

S4. H. Bruntt, P. De Cat, C. Aerts, A spectroscopic study of southern (candidate) γ Doradus stars. II. Detailed abundance analysis and fundamental parameters. *Astron. Astrophys.* **478**, 487-496 (2008).

S5. M. A. C. Perryman et al. The HIPPARCOS Catalogue. *Astron. Astrophys.* **323**, 49-52 (1997).

S6. M. S. Bessel, F. Castelli, B. Plez, Model atmospheres broad-band colors, bolometric corrections and temperature calibrations for O - M stars. *Astron. Astrophys.* **333**, 231-250 (1998).

S7. Y. Lebreton, E. Michel, Reference grids of stellar models and oscillation frequencies. Ap&SS, CoRoT/ESTA special volume, in press (2008).