Combined study of $\gamma p \to \eta p$ and $\pi^- p \to \eta n$ in a chiral constituent quark approach

Jun He*

Institute of Modern Physics, Chinese Academy of Sciences, Lanzhou 730000, P.R.China

B. Saghai[†]

Institut de Recherche sur les lois Fondamentales de l'Univers, IRFU, CEA/Saclay, 91191 Gif-sur-Yvette, France

(Dated: April 2, 2009)

Within a chiral constituent quark model approach, η -meson production on the proton via electromagnetic and hadron probes are studied. With few parameters, differential cross-section and polarized beam asymmetry for $\gamma p \to \eta p$ and differential cross section for $\pi^- p \to \eta n$ processes are calculated and successfully compared with the data in the center-of-mass energy range from threshold up to 2 GeV. The five known resonances $S_{11}(1535)$, $S_{11}(1650)$, $P_{13}(1720)$, $D_{13}(1520)$, and $F_{15}(1680)$ are found to be dominant in the reaction mechanisms in both channels. Possible roles plaied by new resonances are also investigated and in the photoproduction channel, significant contribution from S_{11} - and D_{15} -resonances, with masses around 1715 MeV and 2090 MeV, respectively, are deduced. For the so-called missing resonances, no evidence is found within the investigated reactions. The helicity amplitudes and decay widths of $N^* \to \pi N$, ηN are also presented, and found consistent with the PDG values.

PACS numbers: 13.60.Le, 12.39.Fe, 12.39.Jh, 14.20.Gk

I. INTRODUCTION

Baryon spectroscopy is one of the major realms in deepening our understanding of QCD in the non-perturbative regime. Properties of the nucleon and its resonances are extracted mainly through photo- and/or hadron-production of mesons off the nucleon.

In a recent paper [1], we investigated the $\gamma p \to \eta p$ process within a chiral constituent quark model and discussed the state-of-the art. In the present work, we extend that formalism to the $\pi^- p \to \eta n$ reaction and perform a combined analysis of both channels.

For the photoproduction process, a healthy amount of data has been released in recent years

^{*}junhe@impcas.ac.cn

[†]bijan.saghai@cea.fr

for both differential cross section [2–5], and polarized beam asymmetry [5, 6]. The situation is very different for the $\pi^-p \to \eta n$ reaction. Actually, the data come mainly from measurements performed in 70's [7–12] and suffer from some inconsistencies [13]. A recent experiment, performed at BNL using the Crystal Ball spectrometer [14], offers a high quality data set, though limited to the close to threshold kinematics. Consequently, a combined data base embodying experimental results for both electromagnetic and strong channels turns out to be highly heterogeneous. In spite of that uncomfortable situation, recent intensive theoretical investigations interpreting both channels within a single approach has proven to be fruitful in revealing various aspects of the relevant reaction mechanisms, as discussed, e.g., in Refs. [1, 22].

In the photoproduction sector, a significant progress has been performed in recent years within coupled-channels formalisms [15–18] allowing to investigate a large number of intermediate and/or final meson-baryon (MB) states: $\gamma N \to MB$, with $MB \equiv \pi N, \eta N, \rho N, \sigma N, \pi \Delta, K\Lambda, K\Sigma$. Those approaches have been reviewed in our recent paper [1]. Also advanced coupled-channels approaches are being developed [20–23] for the strong channels: $\pi N \to MB$. However, fewer studies embody both electromagnetic and strong production processes. Moreover, those works are based on the effective Lagrangian approaches (ELA), where meson-baryon degrees of freedom are implemented, (see e.g. Refs. [16, 17, 76, 77]). Investigations based on subnucleonic degrees of freedom, via constituent quark models (CQM) have been successful [1, 19, 24–27] in the interpretation of photoproduction data on the proton, namely, $\gamma p \to \pi N$, ηp , $K\Lambda$, and a recent work [28] has considered the $\pi^- p \to \eta n$ reaction.

At the present stage, the ELA and the CQM approaches are complementary. However, the QCD-inspired CQM developments deal on the one hand with more fundamental degrees of freedom and on the other hand require a much smaller number of adjustable parameters while fitting the data. This latter feature allows including a large number of resonances in the model search with still a reasonable number of free parameters. Hence, this approach turns out to be suitable in searching for the so-called missing and/or new resonances [17, 24, 26, 29–38].

The present work is hence a step in a combined study of both electromagnetic and strong η -production processes within a unified chiral constituent quark (χQM) formalism.

The paper is organized as follows. In Section II, the theoretical content of our χQM approach is presented. The fitting procedure and numerical results for differential cross-section, polarized beam asymmetry, helicity amplitudes, and partial decay widths are reported and discussed in section III, where possible roles played by "missing" and new resonances are also examined. Summary and conclusion are given in section IV.

II. THEORETICAL FRAME

To investigate hadrons and their resonances, various formalisms embodying the subnucleonic degrees of freedom are being developed. Lattice QCD, based on the fundamental theory of strong interactions, is expected to establish the properties of hadrons, but there are still great technical difficulties when applied to resonances, see e.g. [39]. The QCD sum rule approach is also applied to the resonance region, though limited to the low mass ones, such as $\Delta(1232)$ and $S_{11}(1535)$ [40–44]. That technique faces difficulties to control the uncertainties in handling phenomenological parameters. The most efficiently used approach to study the baryon resonance is the constituent quark model, which provided the first clear evidence of the underlying $SU(6) \otimes O(3)$ structure of the baryon spectrum [45]. Subsequent studies have been concentrating mainly on the transition amplitudes and the baryon mass spectrum, achieving well known successes [45–48, 66], but do not investigate reaction mechanisms.

To connect the constituent quark model to the reaction mechanisms of specific processes, a comprehensive and unified approach to the pseudoscalar mesons photoproduction, based on the low energy QCD Lagrangian [49], is developed [50], and applied to some processes, including $\gamma p \to \eta p$ [19, 24, 52] and $\pi^- p \to \eta n$ [28, 53].

In this section we recall briefly the content of the chiral constituent quark approach [1] and extend it to the η hadron-production process. As in Ref. [50] we start from an effective chiral Lagrangian [49],

$$\mathcal{L} = \bar{\psi}[\gamma_{\mu}(i\partial^{\mu} + V^{\mu} + \gamma_5 A^{\mu}) - m]\psi + \cdots, \tag{1}$$

where vector (V^{μ}) and axial (A^{μ}) currents read,

$$V^{\mu} = \frac{1}{2} (\xi \partial^{\mu} \xi^{\dagger} + \xi^{\dagger} \partial^{\mu} \xi) , \quad A^{\mu} = \frac{1}{2i} (\xi \partial^{\mu} \xi^{\dagger} - \xi^{\dagger} \partial^{\mu} \xi), \tag{2}$$

with $\xi = \exp(i\phi_m/f_m)$ and f_m the meson decay constant. ψ and ϕ_m are the quark and meson fields, respectively.

In this paper we focus on the resonance contributions, for which the amplitudes can be written as,

$$\mathcal{M}_{N^*} = \frac{2M_{N^*}}{s - M_{N^*}^2 - iM_{N^*}\Gamma(\mathbf{q})} e^{-\frac{\mathbf{k}^2 + \mathbf{q}^2}{6\alpha^2}} \mathcal{O}_{N^*}, \tag{3}$$

where $\sqrt{s} \equiv W$ is the total energy of the system, and \mathcal{O}_{N^*} is determined by the structure of each

resonance. $\Gamma(\mathbf{q})$ in Eq. (3) is the total width of the resonance, and a function of the final state momentum \mathbf{q} .

The transition amplitude for the n^{th} harmonic-oscillator shell is

$$\mathcal{O}_n = \mathcal{O}_n^2 + \mathcal{O}_n^3. \tag{4}$$

The first (second) term represents the process in which the incoming photon and outgoing meson, are absorbed and emitted by the same (different) quark.

We use the standard multipole expansion of the CGLN amplitudes [54] to obtain the partial wave amplitudes of resonance $f_{2I,2l\pm 1}$. Then the transition amplitudes for peseudoscalar meson production through photon and meson baryon scattering takes, respectively, the following form:

$$\mathcal{O}_{N^*}^{\gamma} = i f_{1l\pm} \sigma \cdot \epsilon + f_{2l\pm} \sigma \cdot \hat{\mathbf{q}} \sigma \cdot (\hat{\mathbf{k}} \times \epsilon) + i f_{3l\pm} \sigma \cdot \hat{\mathbf{k}} \hat{\mathbf{q}} \cdot \epsilon + i f_{4l\pm} \sigma \cdot \hat{\mathbf{q}} \epsilon \cdot \hat{\mathbf{q}},$$

$$\mathcal{O}_{N^*}^{m} = f_{1l\pm} + \sigma \cdot \hat{\mathbf{q}} \sigma \cdot \hat{\mathbf{k}} f_{2l\pm}.$$
(5)

In Ref. [50], the partial decay amplitudes are used to separate the contribution of the state with the same orbital angular momentum L. As we found in Ref. [1], with the helicity amplitudes of photon transition and meson decay, we can directly obtain the CGLN amplitudes for each resonance in terms of Legendre polynomials derivatives. Analogously, the partial wave amplitudes for pseudoscalar meson-baryon scattering are

$$f_{1} = \sum_{l=0}^{\infty} [f_{l+}P'_{l+1} - f_{l-}P'_{l-1}],$$

$$f_{2} = \sum_{l=0}^{\infty} [f_{l-} - f_{l+}]P'_{l}.$$
(6)

We can connect the helicity amplitudes with the multipole coefficients as in the case of photoproduction process

$$f_{l\pm} = \mp A_{l\pm} \simeq \frac{1}{2} \epsilon \left(\frac{\Gamma_{m_i} \Gamma_{m_j}}{kq} \right)^{1/2} C_{m_i N}^I C_{m_j N}^I = \frac{1}{2\pi (2J+1)} \left[\frac{E_{N_i} E_{N_i}}{M_{N^*}^2} \right]^{1/2} A_{1/2}^{m_i} A_{1/2}^{m_j}; , \qquad (7)$$

where C_{mN}^{I} represents the Clebsch-Gordan coefficients related to the isospin coupling in the incoming or outgoing channel with m_i and m_j the incoming and outgoing mesons (respectively π and η in this work).

In our approach, the photoexcitation helicity amplitudes A_{λ}^{γ} , as well as the strong decay amplitudes A_{ν}^{m} , are related to the matrix elements of interaction Hamiltonian [45] as following,

$$A_{\lambda} = \sqrt{\frac{2\pi}{k}} \langle N^*; J\lambda | H_e | N; \frac{1}{2} \lambda - 1 \rangle, \tag{8}$$

$$A_{\nu}^{m} = \langle N; \frac{1}{2}\nu | H_{m} | N^{*}; J\nu \rangle. \tag{9}$$

The amplitudes in Ref. [50] are derived under the $SU(6)\otimes O(3)$ symmetry. However, for physical states that symmetry is broken. An example is the violation of the Moorhouse rule [55]. In Ref. [52], a set of parameters C_{N^*} were hence introduced to take into account the breaking of that symmetry, via following substitution:

$$\mathcal{O}_{N^*} \to C_{N^*} \mathcal{O}_{N^*}. \tag{10}$$

In Refs. [24, 52], those parameters were allowed to vary around their $SU(6) \otimes O(3)$ values ($|C_{N^*}|$ = 0 or 1). In this work, instead of using those adjustable parameters, we introduce the breakdown of that symmetry through the configuration mixings of baryons wave functions as we have done in Ref. [1]. To achieve that improvement, we adopted the one-gluon-exchange (OGE) model [56–58], which has been successfully used to study the helicity amplitudes and decay widths of resonances [47].

III. RESULTS AND DISCUSSION

The most important and interesting nucleon resonances, such as $S_{11}(1535)$, are in the mass region lower than 2 GeV, that is, the n=1,2 shell states in the constituent quark model [56, 59]. In this region plentiful recent data are expected to give more reliable information about the internal structure and properties of baryon resonances. Hence, in the present work we investigate the reactions $\gamma p \to \eta p$ and $\pi^- p \to \eta n$, focusing on the range of centre-of-mass total energy from threshold up to $W \approx 2$ GeV, in order to interpret a large amount of high quality data released from various facilities.

A. Fitting procedure

Using the CERN MINUIT code, we have fitted simultaneously the following data sets and the PDG values:

• Spectrum of known resonances:

Known resonances: we use as input the PDG values [60] for masses and widths, with the uncertainties reported there plus an additional theoretical uncertainty of 15 MeV, as in Ref. [48], in order to avoid overemphasis of the resonances with small errors. The data base contains all 12 known nucleon resonances as in PDG, with $M \leq 2$ GeV, namely,

$$n=1: S_{11}(1535), S_{11}(1650), D_{13}(1520), D_{13}(1700), and D_{15}(1675);$$

 $n=2: P_{11}(1440), P_{11}(1710), P_{13}(1720), P_{13}(1900), F_{15}(1680), F_{15}(2000), and F_{17}(1990).$

Besides the above isospin-1/2 resonances, we fitted also the mass of $\Delta(1232)$ resonance. However, spin-3/2 resonances do not intervene in the η photoproduction. Concerning the resonances for which uncertainties are not given in PDG, we use 50 MeV.

Additional resonance: Resonances with masses above $M \approx 2 \text{ GeV}$, treated as degenerate, are simulated by a single resonance, for which are left as adjustable parameters the mass, the width, and the symmetry breaking coefficient.

• Observables for $\gamma p \to \eta p$:

Differential cross-section: Data base includes 1220 data points for $1.49 \lesssim W \leq 1.99$ GeV, coming from the following labs: MAMI [61] (100 points), CLAS [2] (142 points), ELSA [3] (311 points), LNS [4] (180 points), and GRAAL [5] (487 points). Only statistical uncertainties are used.

Polarized beam asymmetry: 184 data points for $1.49 \lesssim W \leq 1.92$ GeV, from GRAAL [5] (150 points) and ELSA [6] (34 points). Only statistical uncertainties are used.

Target asymmetry: The target asymmetry (T) data [62] are not included in our data base. Actually, those 50 data points bear too large uncertainties to put significant constraints on the parameters [19].

• Observables for $\pi^- p \to \eta n$:

Differential cross-section: Data base includes 354 data points, for $1.49 \lesssim W \leq 1.99$ GeV, coming from: Deinet [9] (80 points), Richards [11] (64 points), Debenham [12] (24 points), Brown [7] (102 points), Prakhov [14] (84 points). Uncertainties are treated as in Ref. [22]

As already mentioned, for the $\pi^-p \to \eta n$ process, the data set is composed mainly of old data, plus those released recently by Prakhov et al [14]. Models constructed [22, 28, 53] using those experimental results encountered some difficulties in reproducing especially the two lowest energy data sets. Those features deserve a few comments. The Prakhov et al. [14] data set consists of differential cross section in nine incident pion momentum bins in the range $P_{\pi} = 687$ to 747 MeV/c, corresponding to the center-of-mass energy range W = 1.49 to 1.52 GeV. It is interesting to notice that the reported total cross section increases by almost one order of magnitudes going from the lowest to the highest pion momentum. In order to attenuate the undesirable effects of such sharp

variations, we introduce an energy dependent term in the denominator of the χ^2 expression used in the minimization procedure, namely,

$$\chi^2 = \sum \frac{(V_{ex} - V_{th})^2}{(\delta V_{ex})^2 + (V'_{th} \Delta E_{ex})^2}$$
 (11)

Here V_{ex} , V_{th} , and δV_{ex} are the standard χ^2 quantities. The additional term is a product of the derivative of the observable with respect to energy (V'_{th}) , and the experimental energy bin (ΔE_{ex}) . Notice that the data are reported for central values of $P_{\pi} \pm \Delta P_{\pi}$, with $\Delta P_{\pi} = 3$ to 7 MeV/c. We will come back to this point.

In summary, 1783 experimental values are fitted. To do so, we have a total of 21 free parameters, not all of them adjusted on all the data sets, as explained below.

In Table I we report the list of adjustable parametrs and their extracted values.

Two of the parameters, namely, the non-strange quarks average mass (m_q) and the harmonic oscillator strength (α) are involved in fitting both mass spectrum and η -production data. The QCD coupling constant (α_s) and the confinement constants $(\Omega \text{ and } \Delta)$, interven only in fitting the η -production data via the configuration mixing mechanism.

In Table I the extracted values within the present work are compared to those reported in our previous paper. The only significant variation concerns the harmonic oscillator strength (α), which is lowered by some 20%, due to inclusion of the strong channel. The quark mass is very close to the commonly used values, roughly one third of the nucleon mass. For the other parameters, the extracted values here come out close to those used by Isgur and Capstick [58, 66]: $E_0 = 1150 \text{ MeV}$, $\Omega \approx 440 \text{ MeV}$, and $\Delta \approx 440 \text{ MeV}$. For the parameters α_s , α , and m_q Isgur and Capstick introduce $\delta = (4\alpha_s\alpha)/(3\sqrt{2\pi}m_q^2)$, for which they get $\approx 300 \text{ MeV}$. Our model gives $\delta \approx 262 \text{ MeV}$. The results of baryon spectrum extracted from the present work are reported in Tables II. Our results are in good agreement with those obtained by Isgur and Karl [57, 58], and except for the $S_{11}(1535)$ and $D_{13}(1520)$, fall in the ranges estimated by PDG [60]. The additional "missing" resonances generated by the OGE model, are also shown in Table II. The extracted masses are compatible with those reported by Isgur and Karl [57, 58].

Among the remaining 16 adjustable parameters, 9 of them (related to the new resonances) are extracted by fitting the photoproduction data, and the additional 7 parameters are determined by fitting data for both channels. With respect to the η -nucleon coupling constant $g_{\eta NN}$, our result favors a rather small coupling around $g_{\eta NN} = 0.376$, which is compatible with those deduced from fitting only the η photoproduction [24, 51, 52]. Comparable values for the coupling are also reported in Refs. [67–70].

TABLE I: Adjustable parameters with extracted values and χ^2 , where m_q , α , Ω , Δ , M, and Γ are in MeV.

	Parameter	Model B in Ref. [1]	This work	
	$g_{\eta NN}$	0.449	0.376	
	m_q	304	312	
	α	285	348	
	$lpha_s$	1.98	1.96	
	Ω	442	437	
	Δ	460	460	
HM N^* :	M	2129	2165	
	Γ	80	80	
	$C_{N^*}^{\gamma}$	-0.70	-0.84	
	$C^\pi_{N^*}$		0.005	
$P_{13}(1720)$:	$C^{\gamma}_{P_{13}(1720)}$	0.40	0.37	
	$C^{\pi}_{P_{13}(1720)}$		-0.89	
New S_{11} :	M^{γ}	1717	1715	
	Γ^{γ}	217	207	
	$C_{N^*}^{\gamma}$	0.59	0.51	
New D_{13} :	M^{γ}	1943	1918	
	Γ^{γ}	139	151	
	$C_{N^*}^{\gamma}$	-0.19	-0.19	
New D_{15} :	M^{γ}	2090	2090	
	Γ^{γ}	328	345	
	$C_{N^*}^{\gamma}$	2.89	2.85	
$\sum \chi_{dp}^2/N_{dp}$:	χ^2 for total	3273/1418=2.31	3627/1772=2.05	
	χ^2_{γ} for $\gamma p \to \eta p$	3243/1404=2.31	3187/1404 = 2.27	
	χ^2_{π} for $\pi^- p \to \eta n$		408/354 = 1.15	
	Spectrum	30/14=2.14	32/14 = 2.29	

The parameter $C_{P_{13}(1720)}$ is the strength of the $P_{13}(1720)$ resonance, that we had to leave as a free parameter in order to avoid its too large contribution resulting from direct calculation, as discussed in Ref. [1]. The value of that parameter for the photoproduction reaction is close to that in our previous paper. For the strong channel, its value turns out to be larger in magnitude than the of photoproduction.

The higher mass resonance (HM N^*) treatment requires four adjustable parameters: M, Γ , $C_{N^*}^{\gamma}$, and $C_{N^*}^{\pi}$, which are determined by fitting the η -production data. Here, different strengthes

1955

PDG resonances	$S_{11}(1535)$	$S_{11}(1650)$	$P_{11}(1440)$	$P_{11}(1710)$	$P_{13}(1720)$	$P_{13}(1900)$	
M^{OGE} in this work	1471	1617	1423	1720	1712	1847	
M^{OGE} in Refs. [57, 58]	1490	1655	1405	1705	1710	1870	
M^{PDG} [60]	1535 ± 10	1655^{+15}_{-10}	1440^{+30}_{-20}	1710 ± 30	1720^{+30}_{-20}	1900	
PDG resonances	$D_{13}(1520)$	$D_{13}(1700)$	$D_{15}(1675)$	$F_{15}(1680)$	$F_{15}(2000)$	$F_{17}(1990)$	
M^{OGE} in this work	1509	1697	1629	1717	2002	1939	
M^{OGE} in Refs. [57, 58]	1535	1745	1670	1715	2025	1955	
M^{PDG} [60]	1520 ± 5	1700 ± 50	1675 ± 5	1685 ± 5	2000	1990	
"missing resonances"	P_{11}	P_{11}	P_{13}	P_{13}	P_{13}	F_{15}	
M^{OGE} in this work	1893	2044	1936	1959	2041	1937	

TABLE II: Extracted masses for known PDG and the so-called "missing" resonances compared with the values by Isgur *et al.* [57, 58] and PDG[60]. All are in the unit MeV.

 $(C_{N^*}^{\gamma}, \text{ and } C_{N^*}^{\pi})$ for higher mass resonances and $P_{13}(1720)$ are used because two processes have different initial states. Notice that in fitting the η -production data, we use the PDG [60] values for masses and widths of resonances.

2055

1955

1980

2060

1890

Ref. [58]

In recent years, several authors [17, 24, 26, 29–38] have put forward need for new resonances in interpreting various observables, with extracted masses roughly between 1.7 and 2.1 GeV. We have hence, investigated possible contributions from three of them: S_{11} , D_{13} , and D_{15} . For each of those new resonances we introduce then three additional adjustable parameters per resonance: mass (M), width (Γ) , and symmetry breaking coefficient (C_{N^*}) . For the three new resonances, we follow the method in Ref. [52] via Eq. (10). The extracted Wigner masses and widths, as well as the strengths for those resonances are given in Table I. The results are close to these in Ref. [1].

For the process $\pi^- p \to \eta n$, given the state of the data base, the determination of the reaction mechanism is less reliable than for the photoproduction. Cosequently, serach for signals from unknown resonaces in that strong channel would be superfluous. Nevertheless, we looked at possible contributions from those three new resonances and found their contributions negligible. Accordingly, for the strong channel we deal only with the known resonances.

As shown in Table I, the χ^2 for both processes is 2.05 with 2.27 for the η photoproduction and 1.15 for $\pi^-p \to \eta n$. So, within our model, the experiment data are well enough reproduced. With respect to the latter channel, if we do not consider the uncertainty for the energy, and use the same definition for χ^2 as the EBAC collaboration [22], we obtain $\chi^2 = 1.99$ for $\pi^-p \to \eta n$, which is close to its EBAC value, 1.94.

To end this section, we examine the role played by each of the 12 known, 3 new, and one heavy mass resonances. To that end, we have switched off resonances one by one. The results are reported in Table III. For each case, two numbers are given corresponding to two sets of χ^2 s: i) without further minimization and ii) after minimization (in brackets). That Table embodies results for 7 resonances. For the remaining 9 resonances the variations of χ^2 were found negligible and hence, not shown in the Table. However, in some regions in the phase space, few of those resonances play significant roles and we will emphesize those features in the relevant sections.

TABLE III: χ^2 after turning off the corresponding resonance contribution, with the values for $\gamma p \to \eta p$ and $\pi^- p \to \eta n$. The values in bracket are the reduced ones.

	$S_{11}(1535)$	$S_{11}(1650)$	$P_{13}(1720)$	$D_{13}(1520)$	$F_{15}(1680)$	New S_{11}	New D_{15}
χ^2	136 [80]	12.3 [2.36]	3.49 [2.90]	9.60 [5.27]	4.33 [3.25]	9.63 [4.44]	3.37 [2.34]
χ^2_{γ}	160 [85]	14.2 [2.60]	3.55 [2.77]	10.04 [5.79]	4.44 [3.59]	11.84 [5.22]	3.93 [2.60]
χ^2_{π}	48 [65]	4.9 [1.40]	3.31 [3.38]	8.17 [3.32]	3.98 [1.91]	1.16 [1.39]	1.16 [1.28]

For the known resonances in PDG, as expected, the most important role is played by the $S_{11}(1535)$, and the effects of $S_{11}(1650)$, $D_{13}(1520)$, and to a less extent $F_{15}(1680)$ and $P_{13}(1720)$, turn out to be (very) significant. In addition to those known resonances, a new S_{11} appears to be strongly needed by the photoproduction data. We also investigated possible contributions from the missing resonances (Table II) following the above procedure and found no significant effects.

In the following two sections, we will present the results by turning off the resonances which have significant effects on χ^2 for the two processes studied without further minimization to see the behaviours of the observables as a function of energy or angle.

B. Observables for $\gamma p \rightarrow \eta p$

In this section, we present the results for differential cross sections $(d\sigma/d\Omega)$ and polarized beam asymmetries (Σ) for $\gamma p \to \eta p$, as in our previous work [1], as well as those for total cross section.

First, to give an overall picture of various features of our model, we present the results for total cross section and compare them to the data (Fig. 1). Notice that the data for total cross section are not used in minimization.

Our full model gives a reasonable account of the total cross section behavior from threshold up to 2 GeV with a small discrepancy around W=1.9 GeV. In Fig. 1 we show also results obtained by turning off the most significant resonances, without further minimizations.

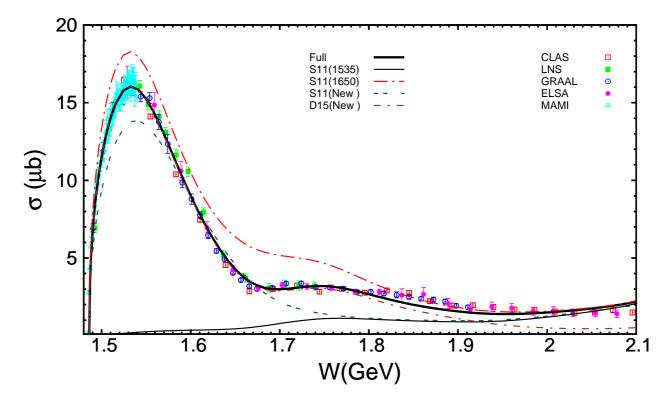


FIG. 1: (Color online) Total cross section for $\gamma p \to \eta p$ as a function of total centre-of-mass energy W. The curves are: full model (thick full), and turning off the following resonances: $S_{11}(1535)$ (thin full), $S_{11}(1650)$ (long dash-dotted), new S_{11} (dash-dashed), and new D_{15} (short dash-dotted). Data are from CLAS [2], LNS [4], GRAAL [5], ELSA [3], and MAMI [61].

Swithing off the $S_{11}(1535)$, the close threshold cross section decreases by more than one order of magnitude. At energies far above threshold, the absence of that resonance shows still non-negligible effects. The contribution of the second S_{11} resonances, $S_{11}(1650)$, is visible from about 1.55 GeV upto 1.75 GeV. As reported in Table III, turning off that resonances increases the χ^2 from 2.05 to 12.3, without further minimization, and to 2.36 after minimization. The significant discrepency between the two χ^2 s can be understood by the fact that in the same mass region, there are two other relevant resonances (new S_{11} and $P_{13}(1720)$), and by redoing minimizations their relative strengths get new values. Such a "compensating" mechanism shows up also in effective Lagrangian based models through the extracted ηNN^* couplings. The new S_{11} resonance turns out playing a significant role roughly between 1.7 and 1.8 GeV. Finally, a new D_{15} appears, affecting the highest energy region investigated here.

Excitation functions for differential cross sections and polarized beam asymmetries are presented in Fig 2, left and right panels, respectively. For differential cross section, model / data comparisons lead to similar conclusions as in the case of total cross section, with respect to model ingredients.

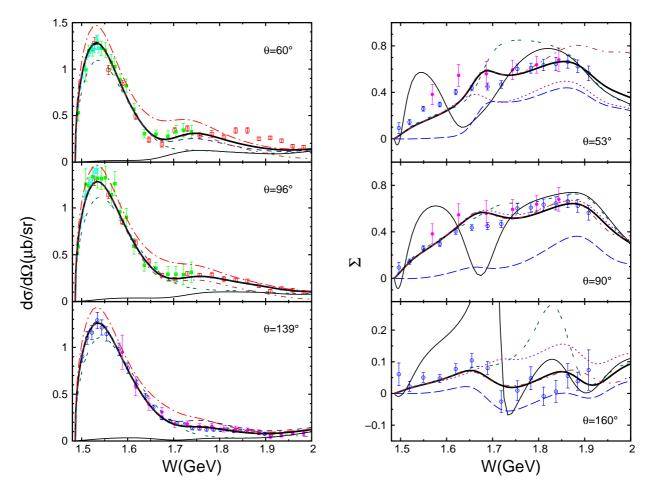


FIG. 2: (Color online) Differential cross section (left panel) and polarized beam asymmetry (right panel), for $\gamma p \to \eta p$, as a function of W at three angles. The curves are: **both panels**: full model (thick full), and turning off $S_{11}(1535)$ (thin full), new S_{11} (dash-dashed), and new D_{15} (short dash-dotted); **left panel**: switching off $S_{11}(1650)$ (long dash-dotted), $P_{13}(1720)$ (dashed); **rigth panel**: turning off $D_{13}(1520)$ (dashed), $F_{15}(1680)$ (dotted). Data are as in Fig. 1.

Moreover, the underestimate of data around 1.85 to 1.95 GeV turns out to happen at forward angles.

Results for the polarized beam asymmetries are shown in the right panel in Fig 2. Here also the $S_{11}(1535)$ is still the most dominant ingerdient upto roughly 1.75 GeV. In contrast to the cross section reaction mechanism, we observe significant contributions from two known resonances. Actually, the $D_{13}(1520)$ plays the second important. Its effect is most spectaculair around 90°. On the contray, the $F_{15}(1680)$ has important contributions far from 90°.

Finally, two new resonances seem to be needed to reproduce the data. The new S_{11} resonance shows up especially at backward angles and to a less extent at forward angles, with the spanned energy range located between 1.7 and 1.85 GeV. Contributions from the new D_{15} resonance are

limited to forward angles and high energies.

This section, devoted to the observables of the process $\gamma p \to \eta p$, in the energy range $W \lesssim 2$ GeV, leads to the conclusion that within our approach, the reaction mechanism is dominant by five known and two new nucleon resonances: $S_{11}(1535)$, new S_{11} , and to a less extent D_{15} , interven significantly in both observables, while the $S_{11}(1650)$, and $P_{13}(1720)$ have impact on the cross section, while the $D_{13}(1520)$ and $F_{15}(1680)$ play important roles in polarized beam asymmetry.

C. Observables for $\pi^- p \to \eta n$

We start with presenting the total cross section (Fig. 3). As in the photoproduction case, the $S_{11}(1535)$ brings in the most dominant contribution. The contribution of the second S_{11} resonance, $S_{11}(1650)$, turns out to be important, though in a restricted part of the phase space. Its vanishing contribution close to 1.7 GeV, is compensated by the appereance of contributions from the $F_{15}(1680)$. The first S_{11} has a constructive contribution, while that of the second one and the $F_{15}(1680)$ are destructive. The $D_{13}(1520)$ plays the second important role. The peculiar effect of this resonance could be attributed to strong interferences with other partail waves, which starts as constructive before turning, around 1.7 GeV, to destructive behavior. As found in Refs. [19, 28], the second peak is from the contribution of n = 2 shell resonances, and the result in this work endorses that the $P_{13}(1720)$ accounts for that peak. Finally, contributions from the $D_{15}(1675)$ show up around 1.7 GeV.

Here, we would like to come back to the recent data released by Prakhov et al. [14] in relation to our discussion in Sec. III A and Eq. 11. In Fig. 3, we have made a zoom, in the box at the top of that Figure, on the energy region $W \leq 1.51$ GeV. The spread of the energy bin (ΔE_{ex} in Eq. 11) compared to the cross section uncertainties, and the fact that the cross section rises very rapidly with energy, explain the difficulties in fitting the lowest energy data (Fig. 3). In that box, it can be seen that our full model crosses the energy bands, but not always the experimental values for cross section. Actually, using the standard definition of χ^2 , those data points give very large contributions and renders the fitting procedure somewhat problematic. That undesirable behavior can be attenuated by embodying the energy bin in the χ^2 determination, as in Eq. 11.

Now, we move to differential cross section, depicted in Figs 4 and 5, and examin the reaction mechanism ingredients.

The full model reproduces the data reasonnably well, with less success in the close threshold region, as discussed above. The highly dominant role of the $S_{11}(1535)$ is present in the whole energy

range investigated here, from threshold up to about 1.6 GeV (Fig. 4). Above that energy, as seen in the total cross section plot, the effect of that resonance becomes rapidly vanishing with energy. In the low-energy region, $W \lesssim 1.6$ GeV, we show also results with the $S_{11}(1650)$ or $D_{13}(1520)$ turned off. In both cases the effects are significant, and the latter resonance generates the correct curveture, required by data.

Figue 5 shows results for the higher energy region, where the data are less consistent with each other than in the lower energy region. Obviously the data by Crouch *et al.* [64] can not be simultaneously fitted with those by Brown *et al.* [7]. Here, following Ref. [22], we choose the latter in the fitting procedure. In going from the low energy to the high energy region the shape of the theoretical results change: a structure at forward angles appear, while the slope in the backward hemishere gets more and more attenuated with energy increase.

The full model reproduces well enough this heterogenious data base. By switching off reso-

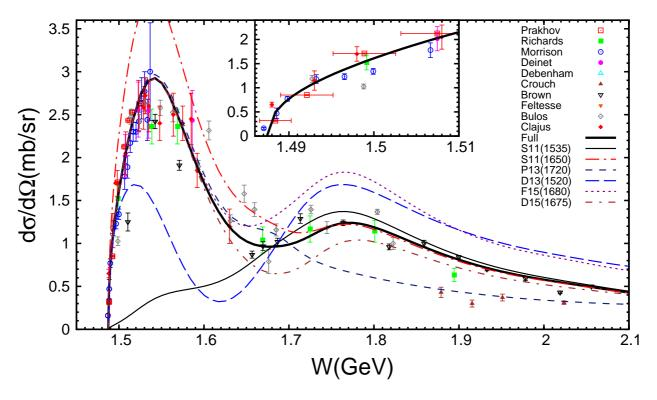


FIG. 3: (Color online) Total cross section for $\pi^-p \to \eta n$ as a function of W. The curves are: full model (thick full); turning off $S_{11}(1535)$ (thin full), $S_{11}(1650)$ (long dash-dotted), $P_{13}(1720)$ (dashed), $D_{13}(1520)$ (long dashed), $F_{15}(1680)$ (dotted) and $D_{15}(1675)$ (short dash-dotted) resonances. Data is from Prakhov [14], Richards [11], Morrison [63], Deinet [9], Debenham [12], Crouch [64], Brown [7], Feltesse [10], Bulos [8, 65] and Clajus [13]. The subfigure is for the energy near the threshold.

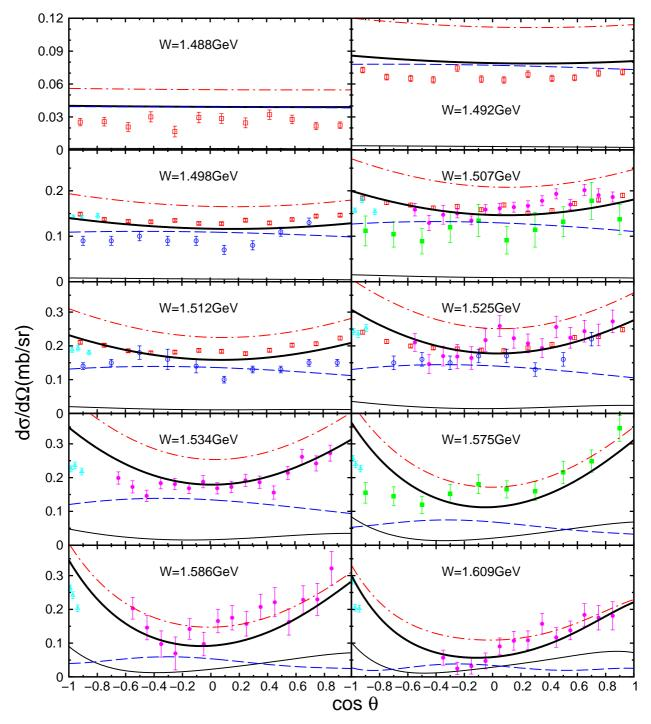


FIG. 4: (Color online) Differential cross section as a function of $\cos \theta$ at lower energies. The curves are: full model(thick full); turning off $S_{11}(1535)$ (thin full), $S_{11}(1650)$ (dash-dotted), and $D_{13}(1520)$ (dashed). Data as Fig. 3.

nances one by one we show in that Figure the most significant effects due to $P_{13}(1720)$, $D_{13}(1520)$, $F_{15}(1680)$, and $D_{15}(1675)$, which appear mainly at forward hemishere and to a less extent in the most backward angles. The $D_{13}(1520)$ produces the correct curveture at the most forward angles.

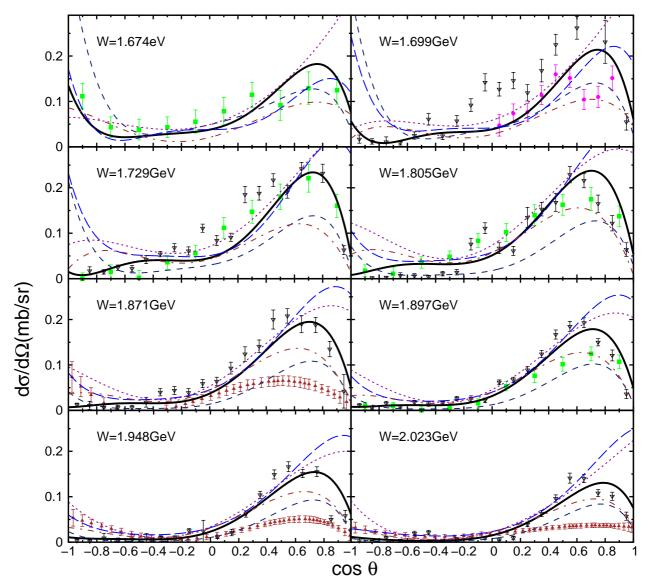


FIG. 5: (Color online) Differential cross section as a function of $\cos \theta$ at higher energies. The curves are: full model (thick full) and turning off $P_{13}(1720)$ (dashed), $D_{15}(1675)$ (short dash-dotted), $D_{13}(1520)$ (long dashed), and $F_{15}(1680)$ (thin dashed). The data as Fig. 3.

Roughly in the same angular region, the $F_{15}(1680)$ plays significant role. Both of those resonances show destructive contributions. Constructive effects are due to the $P_{13}(1720)$ and $D_{15}(1675)$, with comparables strengthes in the whole forward angle region.

Compared with the results in our model, the results of EBAC dynamical couple channel model show a too slow decrease at the extreme backwards and forwards angles, so too much contribution to the total cross sections are piled up in this two angle regions, which are cancelled by the low estimate contributions at the middle angles. So though the total cross section is well reproduced but the explicit of the angular distribution is not consistent with the data.

This section, focused on the observables of the process $\pi^-p \to \eta n$, in the energy range $W \lesssim 2$ GeV, leads to the conclusion that within our approach, the reaction mechanism is dominated by six known resonaces, $S_{11}(1535)$, $S_{11}(1650)$, $P_{13}(1720)$, $D_{13}(1520)$, $D_{15}(1675)$, and $F_{15}(1680)$.

D. Helicity amplitudes and partial decay widths

After fitting the observables, the helicity amplitudes and the partial decay widths for $N^* \to \eta N$ or πN can be calculated within a given model without adjustable parameters. Results corresponding to our full model are presented in Table IV for all n=1 and 2 shell resonances generated by the quark model including the so-called "missing" resonances.

TABLE IV: Helicity amplitudes and decay widths for resonances, with $\Gamma_{\eta(\pi)N}^{PDG} = \Gamma_{tot} \cdot Br_{\eta(\pi)N}$ in PDG [60]. Here σ is the sign for $\pi N \to \eta N$ as in Ref. [47].

				-				
Resonances	$A_{1/2}$	$A_{1/2}^{PDG}$	$A_{3/2}$	$A_{3/2}^{PDG}$	$\sigma\sqrt{\Gamma_{\eta N}}$	$(\sigma)\sqrt{\Gamma_{\eta N}^{PDG}}$	$\sqrt{\Gamma_{\pi N}}$	$\sqrt{\Gamma_{\pi N}^{PDG}}$
$S_{11}(1535)$	73	90 ± 30			7.18	$8.87^{+1.37}_{-1.37}$	6.78	$8.22^{+1.59}_{-1.60}$
$S_{11}(1650)$	66	53 ± 16			-2.42	$1.95^{+0.94}_{-1.57}$	8.85	$11.31^{+1.95}_{-1.98}$
$P_{11}(1440)$	-23	-65 \pm 4			-2.42		17.16	$13.96_{3.48}^{+4.41}$
$P_{11}(1710)$	-53	9 ± 22			-1.05	$2.49^{+1.75}_{-0.88}$	4.12	$3.87^{+3.20}_{-1.64}$
P_{11}	18				-2.79		6.59	
P_{11}	3				-1.20		4.51	$5.34^{+2.16}_{-2.16}$
$P_{13}(1720)$	177	18 ± 30	-69	$\text{-}19\pm20$	2.91	$2.83^{+1.04}_{-0.71}$	20.15	$5.48^{+2.27}_{-1.60}$
$P_{13}(1900)$	30		2		-1.33	$8.35^{+2.11}_{-2.20}$	11.02	$11.38^{+2.20}_{-2.21}$
P_{13}	28		0		2.44		3.06	
P_{13}	12		2		0.03		5.54	
P_{13}	-3		3		-1.01		3.12	
$D_{13}(1520)$	-7	-24 ± 9	158	166 ± 5	0.44	$0.51^{+0.07}_{-0.06}$	14.77	$8.31^{+0.71}_{-0.53}$
$D_{13}(1700)$	-4	-18 ± 13	4	-2 ± 24	-0.81	$0.00^{+1.22}_{-0.00}$	4.92	$3.16^{+1.58}_{-1.58}$
$D_{15}(1675)$	-6	19 ± 8	-8	15 ± 9	-2.50	$0.00^{+1.28}_{-0.00}$	7.59	$7.75_{-1.00}^{+0.87}$
$F_{15}(1680)$	24	$\text{-}15\pm6$	136	133 ± 12	0.58	$0.00^{+1.18}_{-0.00}$	13.71	$9.37^{+0.53}_{-0.54}$
F_{15}	-9		4		0.97		0.35	
$F_{15}(2000)$	-1		10		-0.47		3.60	$4.00_{-2.18}^{+6.20}$
$F_{17}(1990)$	5	1	6	4	-1.55	$0.00^{+2.17}_{-0.00}$	6.84	$4.58^{+1.55}_{-1.55}$

The helicity amplitudes are in line with results from other similar approaches (see Tables I and II in Ref. [66]). Except the $S_{11}(1535)$, the decay widths for πN are much larger than those for the ηN case.

For the dominant known resonances, $S_{11}(1535)$ and $S_{11}(1650)$, the helicity amplitudes and decay widths for both decay channels are in good agreement with the PDG values. That is also the case for the $A_{3/2}$ and decay widths of the $D_{13}(1520)$ and $F_{15}(1680)$. For the latter resonance, the $A_{1/2}$ has the right magnitude, but opposite sign with respect to the PDG value. However, for that resonance $A_{3/2}$ being much larger than $A_{1/2}$, the effect of the latter amplitude is not significant enough in computing the observables. The helicity amplitudes, as well as πN decay width for $P_{13}(1720)$ deviate significantly from their PDG values, as it is also the case in other relevant approaches (see Table II in Ref. [66]). Those large values produced by our model forced us to treat the symmetry breaking coefficient for $P_{13}(1720)$ as a free parameter (Table I), in order to suppress its otherwise too large contribution. As much as the other known resonances are concerned, we get results compatible with the PDG values for $D_{13}(1700)$ and $F_{17}(1990)$, and to a less extent for $D_{15}(1675)$. Finally, we put forward predictions for the missing resonances, for which we find rather small amplitudes, explaining the negligible roles played by them in our model.

IV. SUMMARY AND CONCLUSION

In the present work we have presented a unified description of the processes $\gamma p \to \eta p$ and $\pi^- p \to \eta n$ within a chiral constituent quark approach, extending our previous investagation of the photoproduction channel to the $\pi^- p$ initial state. Our approach embodies the breaking of the $SU(6) \otimes O(3)$ symmetry, via one-gluon-exchange mechanism. The generated configuration mixing is characterised by mixing angles, which we have determined without specific free parameters. Moreover, the present quark approach was used to derive photoexcitation helicity amplitudes and partial decay widths of the nucleon resonances to πN and ηN final states.

Our study is focused on the reaction mechanisms of the considered reactions in the energy range from threshold up to the entre-of-mass energy $W \approx 2$ GeV, where data for both reactions are available. Accordingly, the nucleon resonances taken into account are explicitly dealt with for $n \leq 2$ harmonic-oscillator shell. Within that frame-work, we have successfully fitted close to 1800 data points with 21 adjustable parameters, with 9 of them related to the 3 new resonances. With such a rather small number of free parameters we have investigated possible roles played in those reaction mechanisms by 12 known resonaces, 6 the so-called missing resonances, and 3 new ones.

The combined fit of the known baryon spectrum and the $\gamma p \to \eta p$ measured observables, allowed us to i) extract the masses of missing resonances generated by the used formalism, ii) extract the mixing angles between relevant configurations, which came out in agreement with

Isgur-Karl pionner work, iii) determine the parameters of the 3 new resonances, compatible with other findings.

The reaction mechanism for the process $\gamma p \to \eta p$ was found, as expected, being dominated by the $S_{11}(1535)$, with significant contributions from four additional known resonances ($S_{11}(1650)$, $D_{13}(1520)$, $F_{15}(1680)$, and $P_{13}(1720)$), and from a new resonance $S_{11}(1717)$. The importance of those five known resonances is corroborated by the calculated photo-excitation helicity amplitudes and final-state ηp branching ratios.

For the photoproduction channel, a new S_{11} resonance turns out to be essential in reproducing the data, for which the extracted Wigner mass and width come out consistent with the values in Refs. [24, 26, 29, 30], but the mass is lower, by about 100 to 200 MeV, than findings by other authors [32–35, 71]. The most natural explanation would be that it is the first S_{11} state in the n=3 shell, however its low mass could indicate a multiquark component, such as, a quasi-bound kaon-hyperon [30] or pentaquark configuration [72]. In Ref. [73],the authors propose a N*(1685) from the reanalysis of GRAAL beam asymmetry data, but their results do not support a S-partial wave resonance.

Cutkosky [74] reported a D_{13} resonances at (1880±100) MeV with (180±60) MeV widths. Anisovich et al. find $D_{13}(1875)$ a state coupling strongly to the $K\Lambda$ and $K\Sigma$ channels but not to the ηN channel [75, 77]. In this work, we also find for the new D_{13} resonance the variation of χ^2 is small compared with other resonances. Interestingly, we find large effect from a D_{15} state around 2090 GeV with a Wigner width of 330 MeV. It is very similar to the $N(2070)D_{15}$ reported in Refs. [3, 17, 77]. It can be explained as the first D_{15} state in n=3 shell [3].

We come back to the known P- and D-wave resonanes, in the mass energy region around 1.71 GeV, and hence the most important energy region to study the n=2 shell resonances, in both processes investigated here. In the literature, different conclusion have been reported on the relative weight of the relevant resonances in the reaction mechanism. In Ref. [78], the inclusion of the $P_{13}(1720)$ resonance does not improve significantly the description of the data for the photoproduction while this resonance considerably improves the fit quality of the hadronic $\pi^-p \to \eta n$ reaction at higher energies, and the small bump near W = 1.7 GeV in the spin-1/2 resonance contribution is attributed to the P11(1710) resonance. In Ref. [79], this latter resonance together with the background contributions dominate the $\pi^-p \to \eta n$ reaction in the n=2 shell energy area, developing a peak the total cross section around 1.7 GeV. As in Ref. [80], our results endorse the n=2 shell resonances $P_{13}(1720)$, not the $P_{11}(1710)$, providing the most significant contribution in both η production processes. A recent quark model approach [28] found important

effects due to the $P_{11}(1720)$ in the $\pi^-p \to \eta n$, but did not consider the $SU(6) \otimes O(3)$ -symmetry breaking. The present work the crucial character of this latter mechanism in attenuating the role attributed to $P_{11}(1720)$. However, our results do not allow us to reach firm conclusions about the role of P-wave resonances. The origin of this situation can be traced back to the discrepencies between the calculated photo-excitation amplitudes for the $P_{13}(1720)$ and those reported in PDG. Such discrepencies are also found in other constituent quark model calculations [66]. This may indicated the $P_{13}(1720)$ has a more complicated structure than the simple three quark picture. In Ref. [80], the $D_{13}(1700)$ resonance gives the largest contribution to the cross section in the energy region of W = 1.7-2.0 GeV. But we do not find the contribution from $D_{13}(1700)$.

to summarize our findings with respect to the $\pi^-p \to \eta n$, we emphasize that, within our approach besides the, by far, dominant $S_{11}(1535)$, significant contributions from the same four known resonances ($S_{11}(1650)$, $D_{13}(1520)$, $F_{15}(1680)$, and $P_{13}(1720)$) as in the photoproduction case. For the strong channel, another resonance is found relevant, namely $D_{15}(1675)$.

From theoretical point of view, the next steps are i) perform a comprehensive extended coupledchannels study [81], ii) Extend the present formalism to higher n shells in order to investigate all photoproduction data up to $W \approx 2.6$ GeV and embodying all PDG one to four star resonances [82]. In the experimental sector, the most needed data concern the $\pi^-p \to \eta n$. Double polarization observables planned to be measured at JLab [83] will certainly improve our understanding of the underlying reaction mechanisms.

Acknowledgements

We are deeply grateful to Johan Durand for providing the data for $\pi^- p \to \eta n$.

^[1] J. He, B. Saghai, and Z. Li, Phys. Rev. C78, 035204 (2008).

^[2] M. B. Dugger et al. (CLAS Collaboration), Phys. Rev. Lett. 89, 222002 (2002).

^[3] V. Crede et al. (CB-ELSA Collaboration), Phys. Rev. Lett. 94, 012004 (2005).

^[4] T. Nakabayashi et al., Phys. Rev. C 74, 035202 (2006).

^[5] O. Bartalini et al. (GRAAL Collaboration), Eur. Phys. J. A33, 169 (2007).

^[6] D. Elsner et al. (CB-ELSA Collaboration), Eur. Phys. J. A33, 147 (2007).

^[7] R. M. Brown et al., Nucl. Phys. **B153**, 89 (1979).

^[8] F. Bulos et al., Phys. Rev. 187, 1827 (1969).

^[9] W. Deinet et al., Nucl. Phys. **B11**, 495 (1969).

- [10] J. Feltesse et al., Nucl. Phys. **B93**, 242 (1975).
- [11] W. B. Richards et al., Phys. Rev. D 1, 10 (1970).
- [12] N. C. Debenham et al., Phys. Rev. **D12**, 2545 (1975).
- [13] M. Clajus and B. M. K. Nefkens, PiN Newslett. 7, 76 (1992).
- [14] S. Prakhov et al., Phys. Rev. C72, 015203 (2005).
- [15] W.-T. Chiang et al., Phys. Rev. C 68, 045202 (2003).
- [16] T. Feuster and U. Mosel, Phys. Rev. C59, 460 (1999).
- [17] A. V. Sarantsev et al., Eur. Phys. J. **A25**, 441 (2005).
- [18] R. A. Arndt, W. J. Briscoe, I. I. Strakovsky, and R. L. Workman, Int. J. Mod. Phys. A22, 349 (2007).
- [19] J. He, B. Saghai, Z. Li, Q. Zhao, and J. Durand, Eur. Phys. J. A35, 321 (2008).
- [20] Wen-Tai Chiang, B. Saghai, F. Tabakin, and T. S. H. Lee, Phys. Rev. C69, 065208 (2004).
- [21] B. Julia-Diaz, T. S. H. Lee, A. Matsuyama, and T. Sato, Phys. Rev. C76, 065201 (2007).
- [22] J. Durand, B. Julia-Diaz, T. S. H. Lee, B. Saghai, and T. Sato, Phys. Rev. C78, 025204 (2008).
- [23] J. Durand, B. Julia-Diaz, T. S. H. Lee, B. Saghai, and T. Sato, Int. J. Mod. Phys. A24, 553 (2009).
- [24] B. Saghai and Z. Li, Eur. Phy. J. **A11**, 217 (2001).
- [25] Qiang Zhao, J. S. Al-Khalili, Z. Li, and R. L. Workman, Phys. Rev. C65, 065204 (2002).
- [26] B. Julia-Diaz, B. Saghai, T.-S. H. Lee, and F. Tabakin, Phys.Rev. C73, 055204 (2006).
- [27] B. Saghai J.-C. David, B. Julia-Diaz, and T. S. H. Lee, Eur. Phy. J. A31, 512 (2007).
- [28] X.-H. Zhong, Q. Zhao, J. He, and B. Saghai, Phys. Rev. C76, 065205 (2007).
- [29] M. Batinic, I. Dadic, I. Slaus, A. Svarc, and B. M. K. Nefken, arXiv: nucl-th/9703023 (1997).
- [30] Z. Li and R. Workman, Phys. Rev. C53, R549 (1996).
- [31] N. G. Kelkar and B. K. Jain, Nucl. Phys. A612, 457 (1997).
- [32] M. M. Giannini, E. Santopinto, and A. Vassallo, Eur. Phys. J. A12, 447 (2001).
- [33] G.-Y. Chen, S. Kamalov, S. N. Yang, D. Drechsel, and L. Tiator, Nucl. Phys. A723, 447 (2003).
- [34] W. T. Chiang, S. N. Yang, M. Vanderhaeghen, and D. Drechsel, Nucl. Phys. A723, 205 (2003).
- [35] V. A. Tryasuchev, Eur. Phys. J. **A22**, 97 (2004).
- [36] T. Mart, A. Sulaksono, and C. Bennhold, arXiv: nucl-th/0411035 (2004).
- [37] M. Ablikim et al. (BES), Phys. Rev. Lett. 97, 062001 (2006)...
- [38] S.-s. Fang, Int. J. Mod. Phys. **A21**, 839 (2006).
- [39] C. B. Lang, prog. Part. Nucl. Phys. 61, 35 (2008)
- [40] S. H. Lee and H.-c. Kim, Nucl. Phys. A612, 418 (1997).
- [41] D. Jido, M. Oka, and A. Hosaka, Phys. Rev. Lett. 80, 448 (1998).
- [42] S.-L. Zhu, W. Y. P. Hwang, and Y.-B. Dai, Phys. Rev. C59, 442 (1999).
- [43] F. X. Lee, Nucl. Phys. **A791**, 352 (2007).
- [44] F. X. Lee and X.-y. Liu, Phys. Rev. **D66**, 014014 (2002).
- [45] L. A. Copley, G. Karl, and E. Obryk, Nucl. Phys. **B13**, 303 (1969).
- [46] R. P. Feynman, M. Kislinger, and F. Ravndal, Phys. Rev. **D3**, 2706 (1971).

- [47] R. Koniuk and N. Isgur, Phys. Rev. **D21**, 1868 (1980).
- [48] S. Capstick, Phy. Rev. **D46**, 2864 (1992).
- [49] A. Manohar and H. Georgi, Nucl. Phys. **B234**, 189 (1984).
- [50] Z.-p. Li, H.-x. Ye, and M.-h. Lu, Phys. Rev. C56, 1099 (1997).
- [51] Z.-p. Li, Phys. Rev. **D52**, 4961 (1995).
- [52] Z.-p. Li and B. Saghai, Nucl. Phys. **A644**, 345 (1998).
- [53] J. He, X.-h. Zhong, B. Saghai, and Q. Zhao, arXiv: nucl-th/0710.4212 (2007).
- [54] G. F. Chew, M. L. Goldberger, F. E. Low, and Y. Nambu, Phys. Rev. 106, 1345 (1957).
- [55] R. G. Moorhouse, Phys. Rev. Lett. 16, 772 (1966).
- [56] N. Isgur and G. Karl, Phys. Lett. **B74**, 353 (1978).
- [57] N. Isgur and G. Karl, Phys. Rev. **D18**, 4187 (1978).
- [58] N. Isgur and G. Karl, Phys. Rev. **D19**, 2653 (1979).
- [59] N. Isgur and G. Karl, Phys. Lett. **B72**, 109 (1977).
- [60] W.-M. Yao et al., Journal of Physics G 33, 1+ (2006). .
- [61] B. Krusche, B. Ahrens, G. Anton et al., Phys. Rev. Lett. 74, 3736 (1995).
- [62] A. Bock et al., Phys. Rev. Lett. 81, 534 (1998).
- [63] T. W. Morrison, Ph.D. thesis, The George Washington University (1999).
- [64] H. R. Crouch et al., Phys. Rev. **D21**, 3023 (1980).
- [65] F. Bulos et al., Phys. Rev. Lett. 13, 486 (1964).
- [66] S. Capstick and W. Roberts, Prog. Part. Nucl. Phys. 45, S241 (2000).
- [67] L. Tiator, C. Bennhold, and S. S. Kamalov, Nucl. Phys. A580, 455 (1994).
- [68] M. Kirchbach and L. Tiator, Nucl. Phys. A604, 385 (1996).
- [69] S.-L. Zhu, Phys. Rev. C61, 065205 (2000).
- [70] V. G. J. Stoks and T. A. Rijken, Phys. Rev. C59, 3009 (1999).
- [71] S. Capstick and W. Roberts, Phys. Rev. **D49**, 4570 (1994).
- [72] B. S. Zou, Nucl. Phys. **A790**, 110 (2007).
- [73] V. Kuznetsov, M. V. Polyakov, JETP Lett. 88, 347 (2008).
- [74] R. E. Cutkosky, C. P. Forsyth, R. E. Hendrick, and R. L. Kelly, Phys. Rev. **D20**, 2839 (1979).
- [75] T. Mart and C. Bennhold, Phys. Rev. C61, 012201(R) (1999).
- [76] G. Penner and U. Mosel, Phys. Rev. C66, 055212 (2002).
- [77] A. V. Anisovich et al., Eur. Phys. J. A25, 427 (2005).
- [78] K. Nakayama, Y. Oh, and H. Haberzettl, arXiv: 0803.3169 (2008).
- [79] V. Shklyar, G. Penner, and U. Mosel, Eur. Phys. J. A21, 445 (2004).
- [80] R. Shyam and O. Scholten, arXiv: 0808.0632 (2008).
- [81] J. Durand, B. Julia-Diaz, Jun He, H. Lee, and B. Saghai, in Preparation.
- [82] Jun He, B. Saghai, and Zhenping Li, "Study of η photoproduction in a chiral constituent quark approach", in Preparation.

[83] V. Crede $et\ al.$, AIP Conf.Proc **915**, 729 (2007).